

2-way, Characterized Control Valve, Stainless Steel Ball and Stem





| Type overview | | | |
|----------------|-----------|-----------------------------------|---|
| Туре | | | DN |
| B220HT290 | | | 20 |
| | | | |
| Technical data | | | |
| Function | nal data | Valve size [mm] | 0.75" [20] |
| | | Fluid | high temperature hot water/low pressure steam, up to 60% glycol |
| | | Fluid Temp Range (water) | 60266°F [16130°C] |
| | | Fluid Temp Range (steam) | 250°F [120°C] |
| | | Body Pressure Rating | 600 psi |
| | | Close-off pressure Δps | 200 psi |
| | | Flow characteristic | equal percentage |
| | | Pipe connection | Internal thread NPT (female) |
| | | Servicing | maintenance-free |
| | | Max Differential Pressure (Steam) | 15 psi |
| | | Flow Pattern | 2-way |
| | | Leakage rate | 0% |
| | | Controllable flow range | 75° |
| | | Cv | 2.9 |
| | | Maximum Inlet Pressure (Steam) | 15 psi |
| M | laterials | Valve body | Nickel-plated brass (DZR) P-CuZn35Pb2 |
| | | Stem | stainless steel |
| | | Stem seal | Vition O-ring |
| | | Seat | ETFE |
| | | Characterized disc | ETFE |
| | | O-ring | EPDM (lubricated) |
| | | Ball | stainless steel |
| Suitable ad | ctuators | Non Fail-Safe | LRB(X) |

Safety notes



Spring

• WARNING: This product can expose you to lead which is known to the State of California to cause cancer and reproductive harm. For more information go to www.p65warnings.ca.gov

LF



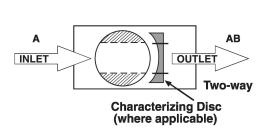
Product features

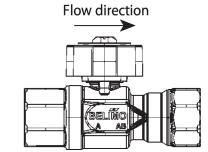
Application

This valve is typically used in air handling units on heating or cooling coils, and fan coil unit heating or cooling coils. Some other common applications include unit ventilators, VAV box reheat coils and bypass loops. This valve is suitable for use in a hydronic system with variable flow.

This valve is designed to fit in compact areas where on/off, floating point and modulating control is required using 24 VAC.

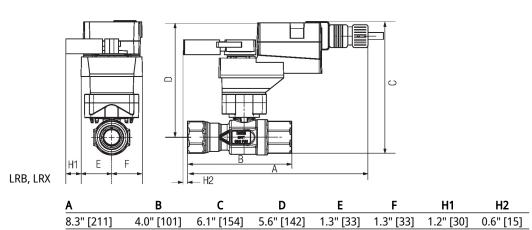
Flow/Mounting details

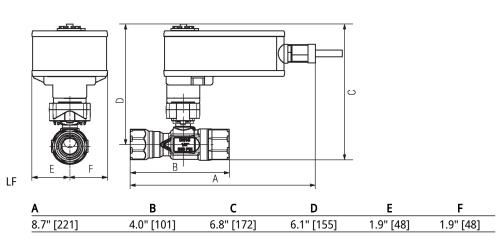




Dimensions

| Туре | DN | Weight |
|-----------|----|-------------------|
| B220HT290 | 20 | 0.93 lb [0.42 kg] |













| Technical data | | |
|-----------------|------------------------------------|--|
| Electrical data | Nominal voltage | AC/DC 24 V |
| | Nominal voltage frequency | 50/60 Hz |
| | Nominal voltage range | AC 19.228.8 V / DC 21.628.8 V |
| | Power consumption in operation | 2.5 W |
| | Power consumption in rest position | 1.2 W |
| | Transformer sizing | 5 VA |
| | Electrical Connection | 18 GA plenum cable with 1/2" NPT conduit connector, degree of protection NEMA 2 / IP54 1 m 3 m and 5 m |
| | Overload Protection | electronic thoughout 090° rotation |
| | Electrical Protection | actuators are double insulated |
| Functional data | Operating range Y | 210 V |
| | Operating range Y note | 420 mA w/ ZG-R01 (500 Ω, 1/4 W resistor) |
| | Input impedance | 100 k Ω for DC 210 V (0.1 mA), 500 Ω for 420 mA, 1500 Ω for PWM and On/Off |
| | Operating range Y variable | Start point 0.530 V End point 2.532 V |
| | Operating modes optional | variable (VDC, on/off, floating point) |
| | Position feedback U | 210 V |
| | Position feedback U note | Max. 0.5 mA |
| | Position feedback U variable | VDC variable |
| | Direction of motion motor | selectable with switch 0/1 |
| | Manual override | external push button |
| | Angle of rotation | 90° |
| | Angle of rotation note | adjustable with mechanical stop |
| | Running Time (Motor) | 150 s / 90° |
| | Running time motor variable | 35150 s |
| | Noise level, motor | 35 dB(A) |
| | Position indication | Mechanical, pluggable |
| Safety data | Power source UL | Class 2 Supply |
| | Degree of protection IEC/EN | IP54 |
| | Degree of protection NEMA/UL | NEMA 2 |
| | Enclosure | UL Enclosure Type 2 |
| | Agency Listing | cULus acc. to UL60730-1A/-2-14, CAN/CSA E60730-1:02, CE acc. to 2014/30/EU |
| | Quality Standard | ISO 9001 |
| | UL 2043 Compliant | Suitable for use in air plenums per Section 300.22(C) of the NEC and Section 602 of the IMC |
| | Ambient humidity | Max. 95% RH, non-condensing |
| | <u> </u> | |



| | Technical data sheet | LRX24-MFT |
|-------------|----------------------|--------------------------------------|
| Safety data | Ambient temperature | -22122°F [-3050°C] |
| | Storage temperature | -40176°F [-4080°C] |
| | Servicing | maintenance-free |
| Weight | Weight | 1.1 lb [0.48 kg] |
| Materials | Housing material | Galvanized steel and plastic housing |

†Rated Impulse Voltage 800V, Type action 1.B, Control Pollution Degree 3. **Footnotes**

Accessories

| Gateways | Description | Туре |
|------------------------|---|------------|
| | Gateway MP to BACnet MS/TP | UK24BAC |
| | Gateway MP to Modbus RTU | UK24MOD |
| | Gateway MP to LonWorks | UK24LON |
| Electrical accessories | Description | Туре |
| | Battery backup system, for non-spring return models | NSV24 US |
| | Battery, 12 V, 1.2 Ah (two required) | NSV-BAT |
| | Auxiliary switch 1x SPDT add-on | S1A |
| | Auxiliary switch 2x SPDT add-on | S2A |
| | Feedback potentiometer 140 Ω add-on, grey | P140A GR |
| | Feedback potentiometer 1 k Ω add-on, grey | P1000A GR |
| | Feedback potentiometer 10 kΩ add-on, grey | P10000A GR |
| | Feedback potentiometer 2.8 kΩ add-on, grey | P2800A GR |
| | Feedback potentiometer 500 Ω add-on, grey | P500A GR |
| | Feedback potentiometer 5 k Ω add-on, grey | P5000A GR |
| Tools | Description | Туре |
| | Connecting cable 10 ft [3 m], A: RJ11 6/4 ZTH EU, B: 3-pin Weidmüller and supply connection | ZK4-GEN |
| | Service tool, with ZIP-USB function, for programmable and communicative Belimo actuators, VAV controller and HVAC performance devices | ZTH US |

Electrical installation



INSTALLATION NOTES

1 Provide overload protection and disconnect as required.

🛕 Actuators may be connected in parallel. Power consumption and input impedance must be observed.

Actuators may also be powered by DC 24 V.

6 Only connect common to negative (-) leg of control circuits.

 Λ A 500 Ω resistor (ZG-R01) converts the 4...20 mA control signal to 2...10 V.

(Source) or Common (Sink) 24 V line. For triac sink the Common connection from the actuator must be connected to the Hot connection of the controller. Position feedback cannot be used with a triac sink controller; the actuator internal common reference is not compatible.

🔪 IN4004 or IN4007 diode. (IN4007 supplied, Belimo part number 40155). Actuators with plenum cable do not have numbers; use color codes instead.

Meets cULus requirements without the need of an electrical ground connection.

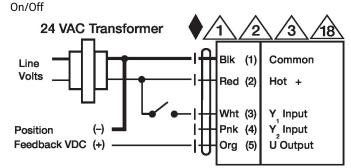
↑ Warning! Live electrical components!

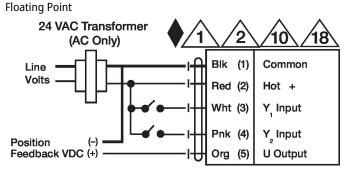
During installation, testing, servicing and troubleshooting of this product, it may be necessary to work with live electrical components. Have a qualified licensed electrician or other individual who has been properly trained in handling live electrical components perform these tasks. Failure to follow all electrical safety precautions when exposed to live electrical components could result in death or serious injury.



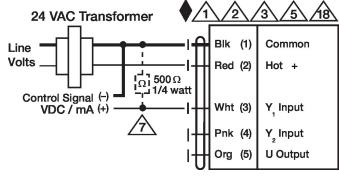


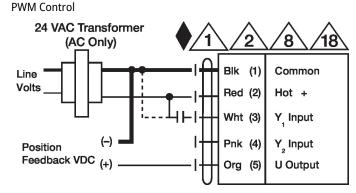












Override Control

