

Fail-Safe actuator used in typical Fire and Smoke damper applications

- Torque motor 30 in-lb [3.5 Nm]
- Nominal voltage AC 120 V
- Control On/Off
- @ 350°F [177°C] for 30 min
- 15 s, <15 s Motor/Fail-safe









Technical data				
Electrical data	Nominal voltage	AC 120 V		
	Nominal voltage frequency	50/60 Hz		
	Nominal voltage range	AC 96132 V		
	Power consumption in operation	18 VA		
	Power consumption in rest position	4 W, 5.5 VA (50 Hz 8 VA), End stop 27 VA, 0.25 A slow blow fuse *		
	Connection supply	3 Leads 32" [0.9 m], 18 AWG with 1/2" NPT conduit connector		
	Overload Protection	electronic throughout 095° rotation		
	Electrical Protection	grounded enclosure, 120 V		
Functional data	Torque motor	30 in-lb [3.5 Nm] @ 350°F [177°C] for 30 min		
	Direction of motion motor	selectable by ccw/cw mounting		
	Direction of motion fail-safe	reversible with cw/ccw mounting		
	Angle of rotation	Max. 95°		
	Running Time (Motor)	15 s / 90°		
	Running time motor note	at rated voltage and torque 32122°F [050°C]		
	Running time fail-safe	<15 s		
	Noise level, motor	45 dB(A)		
	Noise level, fail-safe	62 dB(A)		
	Position indication	Mechanical		
Safety data	Degree of protection IEC/EN	IP30		
	Degree of protection NEMA/UL	NEMA 1		
	Enclosure	UL Enclosure Type 1		
	Agency Listing	cULus acc. to UL60730-1A/-2-14, CAN/CSA E60730-1:02 NYC Department of Buildings MEA 197-07-M		
	Quality Standard	ISO 9001		
	UL 2043 Compliant	Suitable for use in air plenums per Section 300.22(C) of the NEC and Section 602 of the IMC		
	Ambient humidity	Max. 95% RH, non-condensing		
	Ambient temperature	32122°F [050°C]		
	Storage temperature	-40176°F [-4080°C]		
	Servicing	maintenance-free		

5.7 lb [2.6 kg]

Weight

Weight



Technical data

Materials Housing material galvanized steel

Footnotes † UL File XAPX.E108966

Safety notes



- * Neither UL nor Belimo require individual fusing of FSLF actuators.
- The FSLF draws higher peak current when driving against its end stop or any other type of stop. Given the technology of fuses & breakers, this requires the value of fuse or breaker to be increased to avoid nuisance opening or tripping. A 1 A slow blow should be used for AC 24 V. A 0.25 A slow blow should be used for AC 120 V. A 0.125 A slow blow should be used for 230 V.
- SAFETY NOTES
- Wiring and installation must comply with all local electrical and mechanical codes.
- The actuator contains no components which the user can replace or repair.
- · Cables are not plenum rated and require flex conduit.
- 1/2" Threaded Connector: Screw a conduit fitting into the actuator's metal bushing. Jacket
 the actuator's input wiring with suitable flexible conduit. Properly terminate the conduit in a
 suitable junction box.
- 3/8" Flex Connector (-FC models): Mount the flexible conduit into the actuator's metal
 bushing by means of the provided screw with a torque of 10 in-lb [1.2 Nm]. Jacket the
 actuator's input wiring with suitable flexible conduit. Properly terminate the conduit in a
 suitable junction box.

Product features

Application

The FS series of spring-return actuators are designed for the operation of UL555 and UL555S listed fire/smoke dampers in ventilation and air-conditioning systems.

Operation

The actuator is mounted in its fail safe position with the damper blade(s) typically closed. Upon applying power, the actuator drives the damper to the open position. The internal spring is tensioned at the same time. If the power supply is interrupted, the spring moves the damper back to its fail-safe position.

Typical specification

All smoke and combination fire and smoke dampers shall be provided with Belimo FSTF, FSLF, FSNF, or FSAF series actuators. All substitutions must be approved before submission of bid. Damper and actuator shall have UL555S Listing for 250°F and/or 350°F. Actuator shall have been tested to UL2043 per requirements of IMC 602.2 and NEC 300.22 (c). Where position indication is required -S models with auxiliary switches shall be provided.

Accessories

Electrical accessories	Description	Туре
	Thermoelectric tripping device, Duct inside temperature 165°F	BAE165 US
	Auxiliary switch 2x SPDT	S2A-F US
Mechanical accessories	Description	Туре
	Weather shield 13x8x6" [330x203x152 mm] (LxWxH)	ZS-100
	Weather shield 406x213x102 mm [16x8-3/8x4"] (LxWxH)	ZS-150

Electrical installation



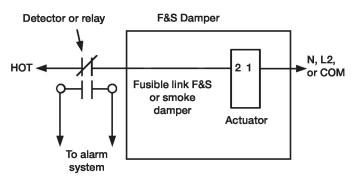
APPLICATION NOTES

Provide overload protection and disconnect as required.

 $\frac{1}{2}$ Actuators may be powered in parallel. Power consumption must be observed.

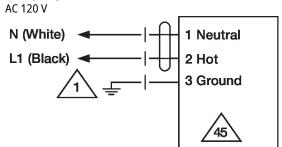
Ground present on some models.





Typical smoke or fusible link damper wiring

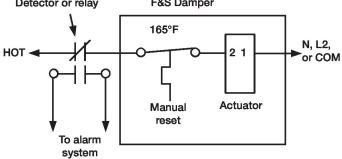
Wiring diagrams



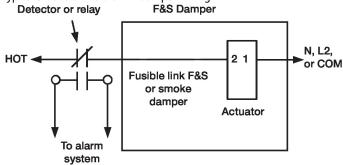
Typical containment damper control wiring

Detector or relay

F&S Damper



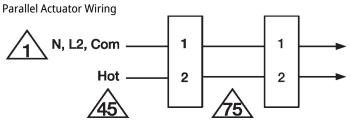
Typical smoke or fusible link damper wiring





Electrical installation

Wiring diagrams



Dimensions

