





5-year warranty



### **Technical data**

### **Functional data**

Valve Size	0.75" [20]	
Fluid	chilled or hot water, up to 60% glycol	
Fluid Temp Range (water)	20280°F [-7138°C]	
Body Pressure Rating	ANSI Class 250, up to 400 psi below 150°F	
Flow characteristic	modified equal percentage, linear B – AB	
Servicing	repack kits available	
Rangeability Sv	A-port 100:1, B-port 50:1	
Flow Pattern	3-way Mixing/Diverting	
Leakage rate	ANSI Class VI	
Controllable flow range	stem up - open B – AB	
Cv	6.75	
ANSI Class	250	
Body pressure rating note	up to 400 psi below 150°F	
Valve body	Bronze	
Valve plug	brass	
Stem seal	EPDM O-ring	
Seat	Bronze	
Pipe connection	NPT female ends	

## Safety notes



Suitable actuators

Non-Spring
Electronic fail-safe

Materials

 WARNING: This product can expose you to lead which is known to the State of California to cause cancer and reproductive harm. For more information go to www.p65warnings.ca.gov

SVB(X)

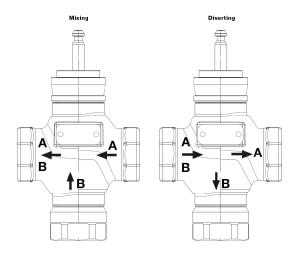
SVKB(X)

- The valve has been designed for use in stationary heating, ventilation and air-conditioning systems and
  must not be used outside the specified field of application, especially in aircraft or in any other airborne
  means of transport.
- Only authorised specialists may carry out installation. All applicable legal or institutional installation regulations must be complied during installation.
- The valve does not contain any parts that can be replaced or repaired by the user.
- When determining the flow rate characteristic of controlled devices, the recognised directives must be observed.

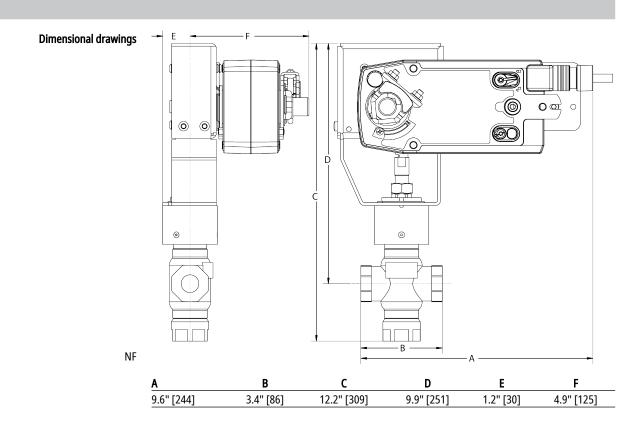
#### **Product features**



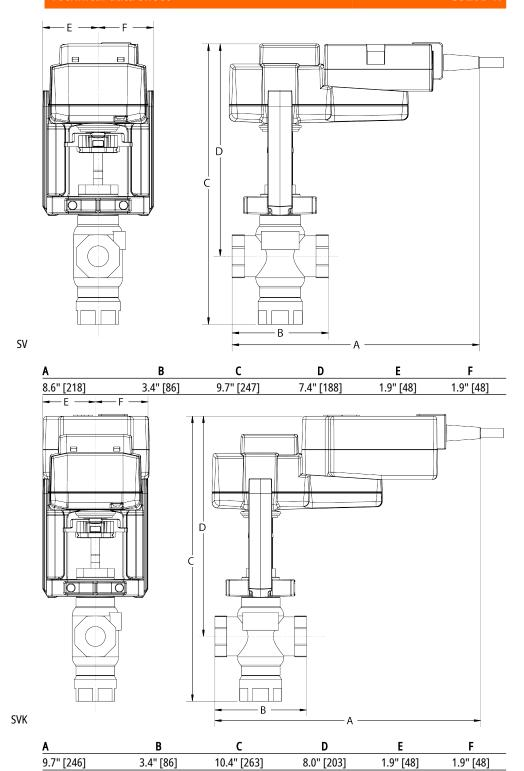
# Flow/Mounting details



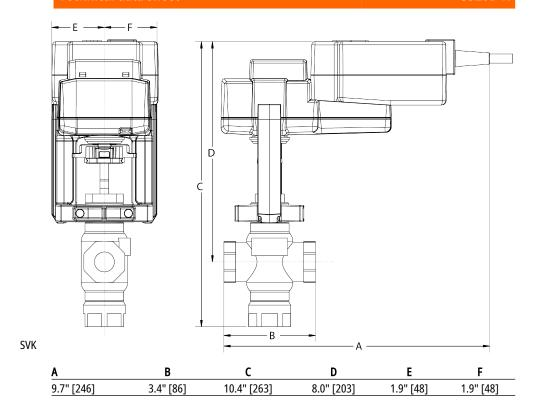
# **Dimensions**







Technical data sheet G320B-K



**Technical data sheet** 

SVX24-3

On/Off, Floating Point, Non-Spring Return, Linear, 24 V



		REG. EQUIP.
Technical data		
Electrical data	Nominal voltage	AC/DC 24 V
	Nominal voltage frequency	50/60 Hz
	Power consumption in operation	2 W
	Power consumption in rest position	1.5 W
	Transformer sizing	3.5 VA (class 2 power source)
	Electrical Connection	18 GA plenum cable, 3 ft [1 m], with 1/2" conduit connector, degree of protection NEMA 2 / IP54
	Overload Protection	electronic throughout full stroke
	Electrical Protection	actuators are double insulated
Functional data	Actuating force motor	340 lbf [1500 N]
	Input Impedance	100 k $\Omega$ (0.1 mA), 500 $\Omega$ , 1000 $\Omega$ (on/off)
	Position feedback U note	No Feedback
	Direction of motion motor	selectable with switch
	Manual override	4 mm hex crank (shipped w/actuator)
	Stroke	0.75" [19 mm]
	Running Time (Motor)	default 90 s, variable 90 or 150 s
	Running time motor variable	90 or 150 s
	Noise level, motor	45 dB(A)
	Position indication	Mechanically, with pointer
Safety data	Degree of protection IEC/EN	IP54
	Degree of protection NEMA/UL	NEMA 2 UL Enclosure Type 2
	Agency Listing	cULus acc. to UL60730-1A/-2-14, CAN/CSA E60730-1:02, CE acc. to 2014/30/EU and 2014/35/EU
	Quality Standard	ISO 9001
	Ambient temperature	-22122°F [-3050°C]
	Storage temperature	-40176°F [-4080°C]
	Ambient humidity	max. 95% r.H., non-condensing
	Servicing	maintenance-free
Weight	Weight	2.87 lb [1.3 kg]
Materials	Housing material	Die cast aluminium and plastic casing

# Safety notes



- PVC W'Shld for GV w/UGLK (GM)
- Battery Back Up System for SY(7~10)-110
- 120 to 24 VAC, 40 VA transformer.
- 50% voltage divider kit (resistors with wires).
- PC Tool computer programming interface, serial port.

## **Electrical installation**



### > INSTALLATION NOTES

Actuators may be connected in parallel. Power consumption and input impedance must be observed.

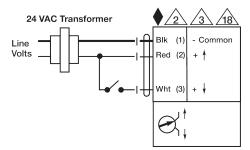
Actuators may also be powered by 24 VDC.

Actuators with plenum cable do not have numbers; use color codes instead.

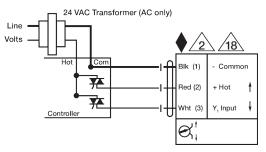
Meets cULus requirements without the need of an electrical ground connection.

#### **Warning! Live Electrical Components!**

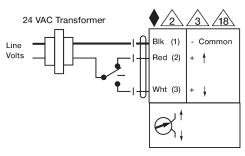
During installation, testing, servicing and troubleshooting of this product, it may be necessary to work with live electrical components. Have a qualified licensed electrician or other individual who has been properly trained in handling live electrical components perform these tasks. Failure to follow all electrical safety precautions when exposed to live electrical components could result in death or serious injury.



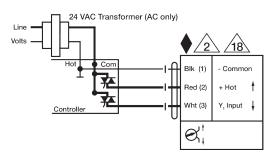
On/Off



Triac Source



Floating Point



Triac Sink