# Date created, 10/03/2017 - Subject to change. © Belimo Aircontrols (USA), Inc.

# P2075S-090, 3/4", Electronic Pressure Independent Valve Stainless Steel Ball and Stem, Female NPT Ends







Technical Data	
Service	chilled or hot water, up to 60% glycol max
0011100	(open loop/steam not allowed)
Flow Characteristic	equal percentage or linear
Size [mm]	0.75" [20]
End Fitting	NPT female ends
Body	forged brass, nickel plated
Sensor Housing	forged brass, nickel plated
Ball	stainless steel
Stem	stainless steel
Seat	Teflon® PTFE
Seat O-ring	EPDM
Characterized Disc	TEFZEL® or stainless steel
Body Pressure Rating [psi]	360
Media Temperature Range	14°F to 250°F [-10°C to 120°C]
(Water)	
Differential Pressure Range	5 to 50 psid, 1 to 50 psid (with flow
	reduction. See chart.), or 8 to 50 psid (with flow increase. See chart.)
Close-Off Pressure	200 psi
Inlet Length to Meet Specified	5X nominal pipe size (NPS)
Measurement Accuracy	OX HOHIMAI PIPO SIZO (NI O)
Ambient Humidity	<95% RH non-condensing
Flow Measurement Tolerance	±2%*
Flow Control Tolerance	±5%
Flow Measurement Repeatability	±0.5%
Sensor Technology	ultrasonic with glycol and temperature
	compensation
Rangeability	100:1
Power Supply for the Flow Sensor	sensor is powered by the actuator
Weight	4 lb [1.8 kg]
GPM	9

0%

Leakage

### **Application**

Water-side control of heating and cooling systems for AHUs and water coils. Equal Percentage/ Linear: heating and cooling applications.

# Operation

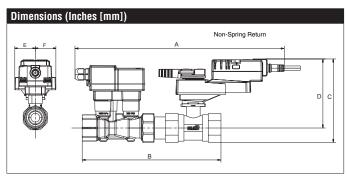
The Electronic Pressure Independent Control Valve is a two-way valve that maintains constant flow regardless of pressure variations in the system.

### **Product Features**

Provides constant flow regardless of pressure variations in the system.  $\label{eq:maximizes} \mbox{ Maximizes chiller P, preventing energizing additional chillers due to low \ T.}$ Simplified valve sizing and selection, no Cv calculations required.

### **Suitable Actuators**

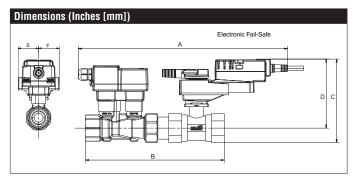
Gartabio Hotaatoro					
	Non-Spring	Electronic Fail-Safe			
P2075S-090	LR	AKRX			



Α	В	С	D	E	F
14.83"	8" [203]	5.57" [141]	4.92" [125]	1.55	" [39]
[377]					

<sup>\*</sup>All flow tolerances are at 68°F (20°C) & water.

# P2075S-090, 3/4", Electronic Pressure Independent Valve Stainless Steel Ball and Stem, Female NPT Ends



Ī	Α	В	С	D	Е	F
	16.63"	8" [203]	8.11" [195]	7.06" [179]	1.89	" [48]
	[422]					





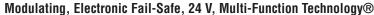




	NCO. EQUIF.		
Technical Data			
Power Supply	24 VAC ± 20%, 50/60 Hz, 24 VDC ± 10%		
Power Consumption Running	6 W		
Transformer Sizing	12 VA (class 2 power source)		
Electrical Connection	3ft [1m], 18 GA plenum cable with 1/2" conduit connector		
Overload Protection	electronic thoughout 0° to 90° rotation		
Operating Range Y	2 to 10 VDC (default) VDC variable		
Input Impedance	100 kΩ (0.1 mA), 500 Ω		
Feedback Output U	2 to 10 VDC (default) VDC variable		
Angle of Rotation	90°		
Torque	180 in-lbs [20 Nm] minimum		
Direction of Rotation (Motor)	reversible with pc tool		
Direction of Rotation (Fail-Safe)	reversible with switch		
Position Indication	integrated into handle		
Manual Override	external push button		
Running Time (Motor)	90 sec		
Running Time (Fail-Safe)	35 sec		
Ambient Humidity	5 to 95% RH non condensing (EN 60730-1)		
Ambient Temperature Range	-22°F to 122°F [-30°C to 50°C]		
Storage Temperature Range	-40°F to 176°F [-40°C to 80°C]		
Housing	NEMA 2, IP54		
Housing Material	UL94-5VA		
Agency Listings†	cULus acc. to UL60730-1A/-2-14, CAN/CSA E60730-1:02, CE acc. to 2004/108/EC and 2006/95/EC		
Noise Level (Motor)	max. 45 dB (A)		
Servicing	maintenance free		
Quality Standard	ISO 9001		
Weight	3.3 lb [1.5 kg]		

 $\dagger$ Rated Impulse Voltage 800V, Type of action 1.AA, Control Pollution Degree 3







### Wiring Diagrams



# X INSTALLATION NOTES



Provide overload protection and disconnect as required.



Actuators may be connected in parallel. Power consumption and input impedance must be observed.



Actuators may also be powered by 24 VDC.



Actuators with plenum cable do not have numbers; use color codes instead.



IN4004 or IN4007 diode required



Meets cULus requirements without the need of an electrical ground connection.



## WARNING! LIVE ELECTRICAL COMPONENTS!

During installation, testing, servicing and troubleshooting of this product, it may be necessary to work with live electrical components. Have a qualified licensed electrician or other individual who has been properly trained in handling live electrical components perform these tasks. Failure to follow all electrical safety precautions when exposed to live electrical components could result in death or serious injury.

