

Technical data sheet

B2050VS-01





Type overview

| Туре | DN |
|------------|----|
| B2050VS-01 | 15 |
| | |

Technical data

| Functional data | Valve size [mm] | 0.5" [15] | |
|--------------------|-----------------------------------|---|--|
| | Fluid | chilled or hot water, up to 60% glycol, steam | |
| | Fluid Temp Range (water) | -22280°F [-30138°C] | |
| | Body Pressure Rating | 600 psig WOG | |
| | Close-off pressure Δps | 600 psi | |
| | Flow characteristic | modified equal percentage | |
| | Max Differential Pressure (Steam) | 35 psi | |
| | Flow Pattern | 2-way | |
| | Leakage rate | ANSI Class VI | |
| | Controllable flow range | 90° rotation | |
| | Cv | 1 | |
| | Maximum Inlet Pressure (Steam) | 35 psi [241 kPa] | |
| | Maximum Velocity | 15 FPS | |
| Materials | Valve body | Bronze B584-C84400 | |
| | Housing seal | PTFE | |
| | Spindle | 316 stainless steel | |
| | Spindle seal | RPTFE | |
| | Seat | RPTFE | |
| | Lock nut | stainless steel | |
| | Pipe connection | NPT female ends | |
| | Retainer | B16 Brass | |
| | Ball | 316 stainless steel | |
| Suitable actuators | Non-Spring | LMB(X) | |
| | | GRCB(X) | |
| | | GRB(X) | |
| | Spring | LF | |

Safety notes



• WARNING: This product can expose you to lead which is known to the State of California to cause cancer and reproductive harm. For more information go to www.p65warnings.ca.gov

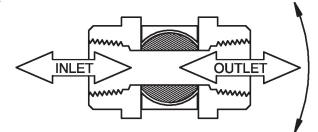


ApplicationThis valve is typically used in air handling units on heating or cooling coils, and fan coil unit
heating or cooling coils. Some other common applications include Unit Ventilators, VAV Box re-
heat coils and bypass loops. This valve is suitable for use in a hydronic system with variable flow.
This valve is designed with MFT functionally which facilitates the use of various control input.
Up to 35 psi steam

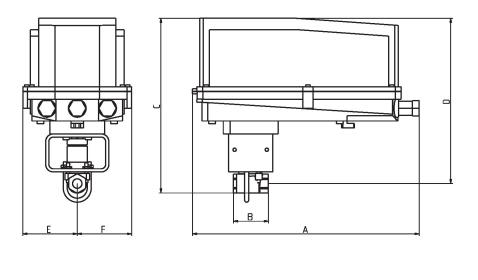
1/2" - 2" 600 PSIG WOG, Cold Non-Shock Federal Specification: WW-V-35C, Type II Composition: BZ

Style: 3

Flow/Mounting details



| Dimensions | |
|------------|----|
| Туре | DN |
| B2050VS-01 | 15 |



B2050VS..+GRC..N4

| Α | В | с | D | Е | F |
|-------------|-----------|-------------|--------------|-----------|-----------|
| 14.1" [358] | 2.2" [56] | 10.9" [277] | 10.28" [261] | 3.4" [86] | 3.4" [86] |



On/Off, Floating Point, Non-Spring Return, AC 100...240 V

GRCX120-3 N4







Technical data

| Electrical data | Nominal voltage | AC 100240 V |
|-----------------|------------------------------------|---|
| | Nominal voltage frequency | 50/60 Hz |
| | Power consumption in operation | 6 W |
| | Power consumption in rest position | 2 W |
| | Transformer sizing | 11 VA (class 2 power source) |
| | Electrical Connection | 18 GA appliance cable, 3 ft [1 m], with 1/2" conduit connector |
| | Overload Protection | electronic thoughout 090° rotation |
| Functional data | Direction of motion motor | selectable with switch 0/1 |
| | Manual override | under cover |
| | Angle of rotation | 90° |
| | Angle of rotation note | adjustable with mechanical stop |
| | Running Time (Motor) | 35 s / 90° |
| | Running time motor note | constant, independent of load |
| | Noise level, motor | 45 dB(A) |
| | Position indication | Mechanically, 520 mm stroke |
| Safety data | Degree of protection IEC/EN | IP66/67 |
| | Degree of protection NEMA/UL | NEMA 4X |
| | Enclosure | UL Enclosure Type 4X |
| | Agency Listing | cULus acc. to UL60730-1A/-2-14, CAN/CSA E60730-1:02, CE acc. to 2014/30/EU and 2014/35/EU |
| | Quality Standard | ISO 9001 |
| | Ambient temperature | -22122°F [-3050°C] |
| | Ambient temperature note | -4050°C for actuator with integrated heating |
| | Storage temperature | -40176°F [-4080°C] |
| | Ambient humidity | Max. 100% RH |
| | Servicing | maintenance-free |
| Materials | Housing material | Die cast aluminium and plastic casing |

Footnotes †Rated Impulse Voltage 2.5kV, Type of Action 1.AA, Control Pollution Degree 3.

Accessories

| Factory add-on option only | Description | Туре |
|----------------------------|------------------------------------|------------------|
| | Heater, with adjustable thermostat | N4 Heater Add-on |
| | | 24V (-H) |
| | Heater, with adjustable thermostat | N4 Heater Add-on |
| | | 230V (-Y) |



X INSTALLATION NOTES

(A) Actuators with appliance cables are numbered.

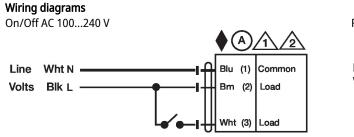
Provide overload protection and disconnect as required.

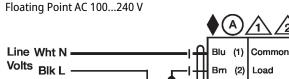
Actuators may be connected in parallel. Power consumption and input impedance must be observed.

Meets cULus requirements without the need of an electrical ground connection.

Warning! Live electrical components!

During installation, testing, servicing and troubleshooting of this product, it may be necessary to work with live electrical components. Have a qualified licensed electrician or other individual who has been properly trained in handling live electrical components perform these tasks. Failure to follow all electrical safety precautions when exposed to live electrical components could result in death or serious injury.





Nht (3)

Load