







#### **Technical data**

г		ona	_	-4-
	ncti	nna	ın	ата

Valve Size	0.5" [15]
Fluid	chilled or hot water, up to 60% glycol
Fluid Temp Range (water)	0250°F [-18120°C]
Body Pressure Rating	600 psi
Close-off pressure Δps	200 psi
Flow characteristic	equal percentage
Servicing	maintenance-free
Flow Pattern	2-way
Leakage rate	0% for A – AB
Controllable flow range	75°
Cv	0.8
Body pressure rating note	600 psi
Cv Flow Rating	A-port: as stated in chart B-port: 70% of A – AB Cv
Valve body	Nickel-plated brass body
Stem seal	EPDM (lubricated)
Seat	PTFE

#### Materials

Valve body	Nickel-plated brass body
Stem seal	EPDM (lubricated)
Seat	PTFE
Pipe connection	NPT female ends
0-ring	EPDM (lubricated)
Ball	stainless steel
Non-Spring	TR LRB(X)

# Suitable actuators

# Safety notes



 WARNING: This product can expose you to lead which is known to the State of California to cause cancer and reproductive harm. For more information go to www.p65warnings.ca.gov

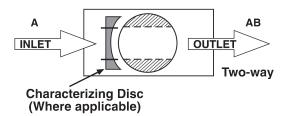
NR

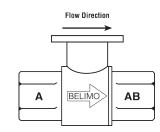
#### **Product features**

#### **Application**

This valve is typically used in air handling units on heating or cooling coils, and fan coil unit heating or cooling coils. Some other common applications include Unit Ventilators, VAV box re-heat coils and bypass loops. This valve is suitable for use in a hydronic system with variable flow.

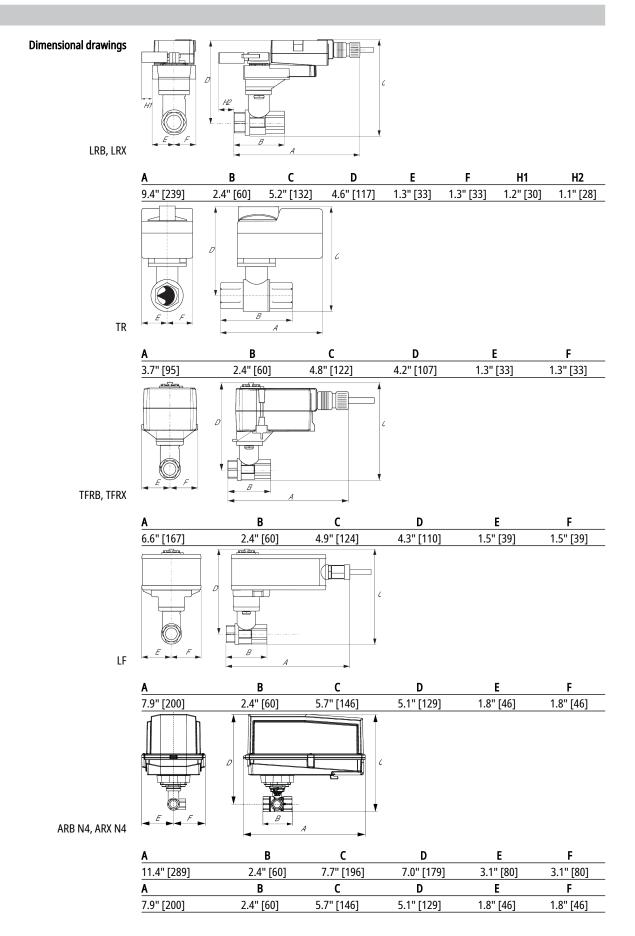
# Flow/Mounting details



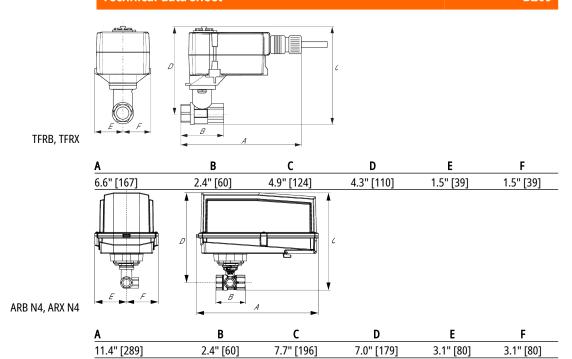




#### **Dimensions**







On/Off, Floating Point, Non-Spring Return, 24 V







	nnica		212
ICU	hnical	w	аца

Electrical data	Nominal voltage	AC/DC 24 V
	Nominal voltage frequency	50/60 Hz
	Power consumption in operation	1.5 W
	Power consumption in rest position	0.2 W
	Transformer sizing	2.5 VA (class 2 power source)
	Electrical Connection	Screw terminal (for 26 to 14 GA wire)
	Overload Protection	electronic thoughout 090° rotation
	Electrical Protection	actuators are double insulated

#### **Functional data**

Input Impedance	600 Ω
Direction of motion motor	selectable with switch 0/1
Manual override	external push button
Angle of rotation	90°
Angle of rotation note	adjustable with mechanical stop
Running Time (Motor)	default 90 s, variable 150, 90, 45, 35 s
Running time motor variable	150, 90, 45, 35 s
Noise level, motor	35 dB(A)
Position indication	Mechanically, pluggable
Degree of protection IEC/EN	IDEA

#### Safety data

Degree of protection IEC/EN	IP54
Degree of protection NEMA/UL	NEMA 2 UL Enclosure Type 2
Agency Listing	cULus acc. to UL60730-1A/-2-14, CAN/CSA E60730-1:02, CE acc. to 2014/30/EU
Quality Standard	ISO 9001
Ambient temperature	-22122°F [-3050°C]
Storage temperature	-40176°F [-4080°C]
Ambient humidity	max. 95% r.H., non-condensing
Servicing	maintenance-free
Weight	0.62 lb [0.28 kg]

# Safety notes



Weight

• †Rated Impulse Voltage 800V, Type of Action 1, Control Pollution Degree 2.

#### **Electrical installation**

#### > INSTALLATION NOTES

Provide overload protection and disconnect as required.

Actuators may be connected in parallel. Power consumption and input impedance must be observed.

 $\overline{\cancel{3}}$  Actuators may also be powered by 24 VDC.



Technical data sheet LRX24-3-T

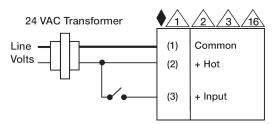
Actuators Hot wire must be connected to the control board common. Only connect common to neg. (-) leg of control circuits. Terminal models (-T) have no-feedback.

Actuators are provided with a numbered screw terminal strip instead of a cable.

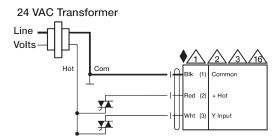
Meets cULus requirements without the need of an electrical ground connection.

# Warning! Live Electrical Components!

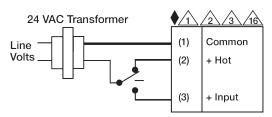
During installation, testing, servicing and troubleshooting of this product, it may be necessary to work with live electrical components. Have a qualified licensed electrician or other individual who has been properly trained in handling live electrical components perform these tasks. Failure to follow all electrical safety precautions when exposed to live electrical components could result in death or serious injury.



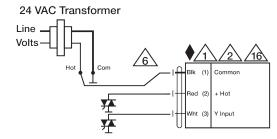
On/Off



Floating Point - Triac Source



Floating Point



Floating Point - Triac Sink