Technical data sheet

B210B

Chrome Plated Brass Ball and Nickel Plated Brass Stem







Technical data

| | | iona | | |
|-----|-------|------|----|-----|
| | | | | |
| I U | IIICU | wila | ıu | ala |

| Valve Size | 0.5" [15] | |
|---------------------------|---|--|
| Fluid | chilled or hot water, up to 60% glycol | |
| Fluid Temp Range (water) | 0250°F [-18120°C] | |
| Body Pressure Rating | 600 psi | |
| Close-off pressure Δps | 200 psi | |
| Flow characteristic | equal percentage | |
| Servicing | maintenance-free | |
| Flow Pattern | 2-way | |
| Leakage rate | 0% for A – AB | |
| Controllable flow range | 75° | |
| Cv | 1.2 | |
| Body pressure rating note | 600 psi | |
| Cv Flow Rating | A-port: as stated in chart B-port: 70% of A – AB Cv | |
| Valve body | Nickel-plated brass body | |
| Stem seal | EPDM (lubricated) | |
| Seat | PTFE | |
| Pipe connection | NPT female ends | |
| O-ring | EPDM (lubricated) | |
| Ball | chrome plated brass | |

Safety notes



Suitable actuators

Non-Spring

Materials

 WARNING: This product can expose you to lead which is known to the State of California to cause cancer and reproductive harm. For more information go to www.p65warnings.ca.gov

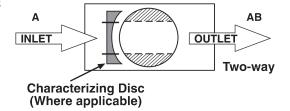
TR LRB(X)

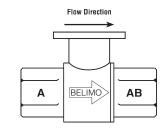
Product features

Application

This valve is typically used in air handling units on heating or cooling coils, and fan coil unit heating or cooling coils. Some other common applications include Unit Ventilators, VAV box re-heat coils and bypass loops. This valve is suitable for use in a hydronic system with variable flow.

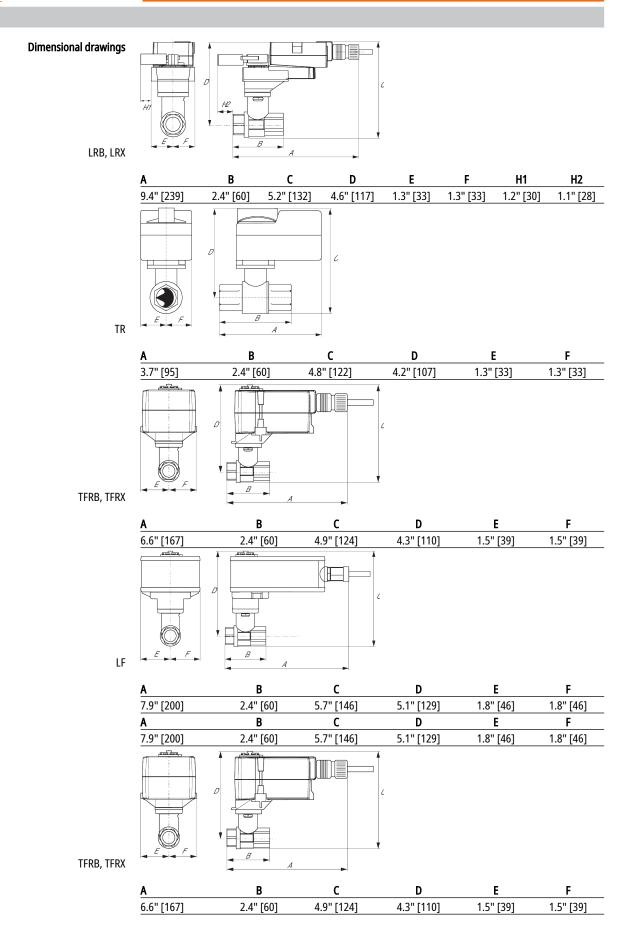
Flow/Mounting details







Dimensions



Technical data sheet

TR24-3/500 US







| chnical data | | | |
|-----------------|--------------------------------|---|--|
| Electrical data | Nominal voltage | AC 24 V | |
| | Nominal voltage frequency | 50/60 Hz | |
| | Power consumption in operation | 1 W | |
| | Transformer sizing | 1 VA (class 2 power source) | |
| | Electrical Connection | 18 GA plenum cable, 15 ft [5 m] | |
| | Overload Protection | electronic throughout full rotation | |
| Functional data | Input Impedance | 0.36 kΩ | |
| | Manual override | push down handle | |
| | Angle of rotation | 90° | |
| | Running Time (Motor) | 90 s / 90° | |
| | Noise level, motor | 35 dB(A) | |
| | Position indication | Mechanically, pluggable | |
| Safety data | Degree of protection IEC/EN | IP40 | |
| | Degree of protection NEMA/UL | NEMA 1 UL Enclosure Type 1 | |
| | Agency Listing | cULus acc. to UL60730-1A/-2-14, CAN/CSA E60730-1:02, CE acc. to 2014/30/EU and 2014/35. EU; Listed to UL 2043 - suitable for use in air plenums per Section 300.22(c) of the NEC and Section 602.2 of the IMC | |
| | Quality Standard | ISO 9001 | |
| | Ambient temperature | -22122°F [-3050°C] | |
| | Storage temperature | -40176°F [-4080°C] | |
| | Ambient humidity | max. 95% r.H., non-condensing | |
| | Servicing | maintenance-free | |

Safety notes



- NEMA 4X, 316L stainless steel enclosure.
- Battery Back Up System for SY(7~10)-110
- ZS-300 without brackets.
- NEMA 4X, 304 stainless steel enclosure.
- MFT95 resistor kit for 4 to 20 mA control applications.

Electrical installation



> INSTALLATION NOTES

Actuators may also be powered by 24 VDC.

Actuators with plenum cable do not have numbers; use color codes instead.

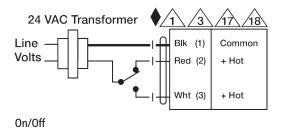
Meets cULus requirements without the need of an electrical ground connection.

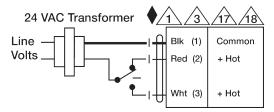


Marning! Live Electrical Components!

Technical data sheet

During installation, testing, servicing and troubleshooting of this product, it may be necessary to work with live electrical components. Have a qualified licensed electrician or other individual who has been properly trained in handling live electrical components perform these tasks. Failure to follow all electrical safety precautions when exposed to live electrical components could result in death or serious injury.





Floating Point