





5-year warranty



#### **Technical data**

- F-	 iona	_	

Valve Size	2.5" [65]
Fluid	chilled or hot water, up to 60% glycol
Fluid Temp Range (water)	0212°F [-18100°C]
Body Pressure Rating	400 psi
Close-off pressure ∆ps	100 psi
Flow characteristic	equal percentage
Servicing	maintenance-free
Flow Pattern	2-way
Leakage rate	0% for A – AB
Controllable flow range	75°
Cv	75
Cv Flow Rating	A-port: as stated in chart B-port: 70% of A – AB
	Cv

#### Materials

Valve body	Nickel-plated brass body	
Spindle	stainless steel	
Spindle seal	EPDM (lubricated)	
Seat	PTFE	
Characterizing disc	TEFZEL®	
Pipe connection	NPT female ends	
O-ring	EPDM (lubricated)	
Ball	stainless steel	
Non-Spring	ARB(X)	

# Suitable actuators

Non-Spring	ARB(X)
Spring	AFRB(X)

# Safety notes



• WARNING: This product can expose you to lead which is known to the State of California to cause cancer and reproductive harm. For more information go to www.p65warnings.ca.gov

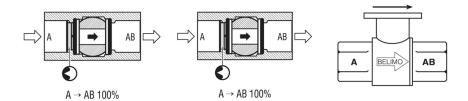
# **Product features**

#### Application

This valve is typically used in air handling units on heating or cooling coils, and fan coil unit heating or cooling coils. Some other common applications include Unit Ventilators, VAV box reheat coils and bypass loops. This valve is suitable for use in a hydronic system with variable flow.

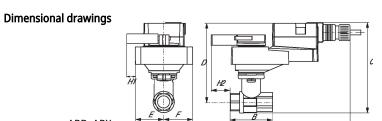


#### Flow/Mounting details



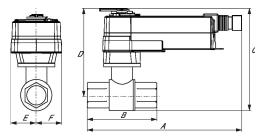
Two-way valves should be installed with the disc upstream.

# **Dimensions**



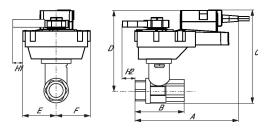
ARB, ARX

Туре	DN	Weight [kg] [kg]					
B262	65			3.7			
	Α	В	С	D	Е	F	H1
	10.1" [257]	5.6" [141]	8.0" [203]	6.0" [152]	2.8" [71]	2.8" [71]	1.9" [48]

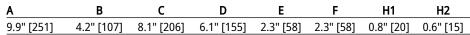


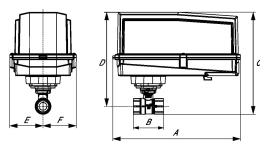
AFRB, AFRX

Α	В	C	D	E	F
11.5" [293]	5.6" [141]	8.6" [219]	6.6" [168]	2.0" [51]	2.0" [51]



ARQB, ARQX

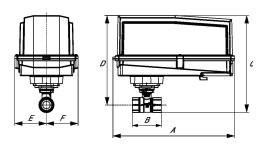




AFRB N4, AFRX N4

Α	В	D	E	F
11.4" [289]	5.6" [141]	8.0" [203]	2.4" [62]	2.4" [62]





ARB N4, ARX N4, NRB N4, NRX N4

Α	В	D	E	F
11.4" [289]	5.6" [141]	8.0" [203]	3.1" [80]	3.1" [80]



Function Technology®

# **Technical data sheet** Modulating, Non-Spring Return, 24 V, Multi-

**ARQX24-MFT** 







_		
100	hnics	I data
166	IIIILa	ıl data

Electrical data	Nominal voltage	AC/DC 24 V
	Nominal voltage frequency	50/60 Hz
	Power consumption in operation	15 W
	Power consumption in rest position	1.5 W
	Transformer sizing	26 VA (class 2 power source)
	Electrical Connection	18 GA plenum cable, 3 ft [1 m], with 1/2" conduit connector
	Overload Protection	electronic thoughout 090° rotation
Functional data	Operating range Y	210 V
	Operating range Y note	420 mA w/ ZG-R01 (500 Ω, 1/4 W resistor)
	Input Impedance	100 k $\Omega$ for 210 V (0.1 mA), 500 $\Omega$ for 420 mA, 1500 $\Omega$ for On/Off
	Operating range Y variable	Start point 0.530 V End point 2.532 V
	Options positioning signal	variable (VDC, on/off)
	Position feedback U	210 V
	Position feedback U note	Max. 0.5 mA
	Position feedback U variable	VDC variable
	Direction of motion motor	selectable with switch 0/1
	Manual override	external push button
	Angle of rotation	90°
	Angle of rotation note	adjustable with mechanical stop
	Running Time (Motor)	default 10 s, variable 735 s
	Running time motor variable	735 s
	Noise level, motor	52 dB(A)
	Position indication	Mechanically, pluggable
Safety data	Degree of protection IEC/EN	IP54
	Degree of protection NEMA/UL	NEMA 2
	Enclosure	UL Enclosure Type 2
	Agency Listing	cULus acc. to UL60730-1A/-2-14, CAN/CSA E60730-1:02, CE acc. to 2014/30/EU and 2014/35/EU; Listed to UL 2043 - suitable for use in air plenums per Section 300.22(c) of the NEC and Section 602.2 of the IMC
	Quality Standard	ISO 9001
	Ambient temperature	-22122°F [-3050°C]
	Storage temperature	-40176°F [-4080°C]
	Ambient humidity	Max. 95% RH, non-condensing

maintenance-free

Servicing



Weight Weight 2.9 lb [1.3 kg]

Access	COLIDC
<b>UCCC3</b>	כשו וענ

Gateways	Description	Туре
	Gateway MP to BACnet MS/TP	UK24BAC
	Gateway MP to Modbus RTU	UK24MOD
	Gateway MP to LonWorks	UK24LON
Electrical accessories	Description	Туре
	Battery backup system, for non-spring return models	NSV24 US
	Battery, 12 V, 1.2 Ah (two required)	NSV-BAT
	Service Tool, with ZIP-USB function, for programmable and	ZTH US
	communicative Belimo actuators, VAV controller and HVAC performance	
	devices	
Service tools	Description	Туре
	Connection cable 10 ft [3 m], A: RJ11 6/4 ZTH EU, B: 3-pin Weidmüller and supply connection	ZK4-GEN
	Service Tool, with ZIP-USB function, for programmable and communicative Belimo actuators, VAV controller and HVAC performance devices	ZTH US

#### **Electrical installation**

#### **INSTALLATION NOTES**

A Provide overload protection and disconnect as required.

Actuators may be connected in parallel. Power consumption and input impedance must be observed.

 $\triangle$  Actuators may also be powered by DC 24 V.

6 Only connect common to negative (-) leg of control circuits.

 $\triangle$  A 500 Ω resistor (ZG-R01) converts the 4...20 mA control signal to 2...10 V.

🛕 IN4004 or IN4007 diode. (IN4007 supplied, Belimo part number 40155).

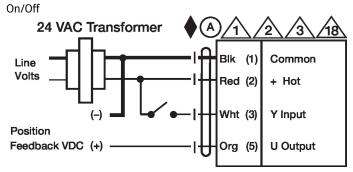
Actuators with plenum cable do not have numbers; use color codes instead.

Meets cULus requirements without the need of an electrical ground connection.

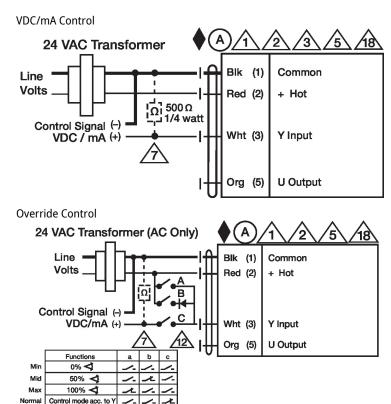
#### Warning! Live electrical components!

During installation, testing, servicing and troubleshooting of this product, it may be necessary to work with live electrical components. Have a qualified licensed electrician or other individual who has been properly trained in handling live electrical components perform these tasks. Failure to follow all electrical safety precautions when exposed to live electrical components could result in death or serious injury.

# Wiring diagrams







# **Dimensions**