


5-year warranty



Technical data

Functional data	Valve Size	2.5" [65]	
	Fluid	chilled or hot water, up to 60% glycol	
	Fluid Temp Range (water)	0212°F [-18100°C]	
	Body Pressure Rating	400 psi	
	Close-off pressure ∆ps	100 psi	
	Flow characteristic	equal percentage	
	Servicing	maintenance-free	
	Flow Pattern	2-way	
	Leakage rate	0% for A – AB	
	Controllable flow range	75°	
	Сv	210	
	Body pressure rating note	400 psi	
	Cv Flow Rating	A-port: as stated in chart B-port: 70% of A – AB Cv	
Materials	Valve body	Nickel-plated brass body	
	Stem seal	EPDM (lubricated)	
	Seat	PTFE	
	Pipe connection	NPT female ends	
	O-ring	EPDM (lubricated)	
	Ball	stainless steel	
Suitable actuators	Non-Spring	ARB(X)	

BELLAN

Safety notes



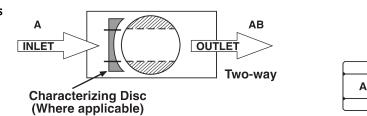
• WARNING: This product can expose you to lead which is known to the State of California to cause cancer and reproductive harm. For more information go to www.p65warnings.ca.gov

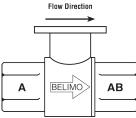
Product features

Application

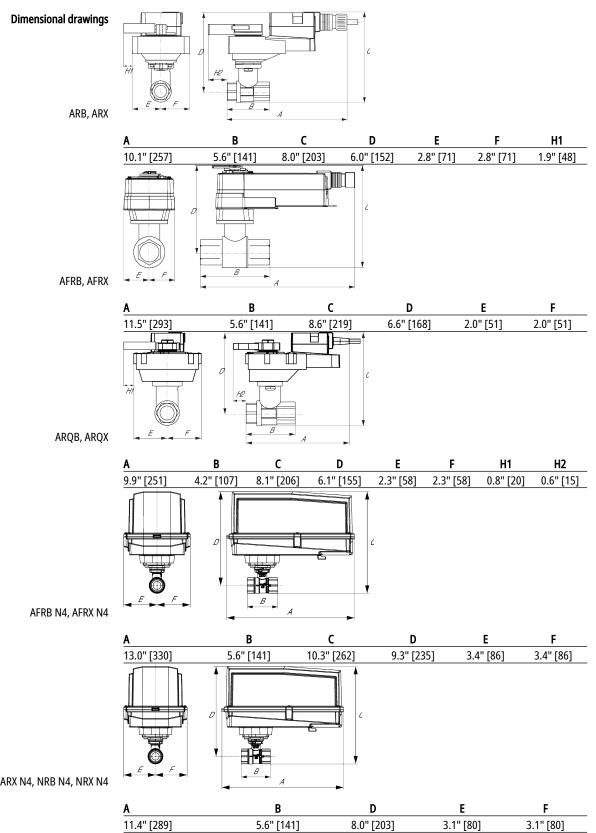
This valve is typically used in air handling units on heating or cooling coils, and fan coil unit heating or cooling coils. Some other common applications include Unit Ventilators, VAV box re-heat coils and bypass loops. This valve is suitable for use in a hydronic system with variable flow.

Flow/Mounting details









ARB N4, ARX N4, NRB N4, NRX N4

A 11.4" [289]

www.belimo.us

В

5.6" [141]

F

3.1" [80]

Е

3.1" [80]

D

8.0" [203]



Technical data sheet

AFRBUP



Technical data

Electrical data	Nominal voltage	AC 24240 V / DC 24125 V		
	Nominal voltage frequency	50/60 Hz		
	Power consumption in operation	7 W		
	Power consumption in rest position	3.5 W		
	Transformer sizing	7 VA @ AC 24 V (class 2 power source), 8.5 VA @ AC 120 V, 18 VA @ AC 240 V		
	Electrical Connection	18 GA appliance cable, 3 ft [1 m], with 1/2" conduit connector		
	Overload Protection	electronic throughout 095° rotation		
Functional data	Direction of motion motor	selectable by ccw/cw mounting		
	Direction of motion fail-safe	reversible with cw/ccw mounting		
	Manual override	5 mm hex crank (3/16" Allen), supplied		
	Angle of rotation	90°		
	Running Time (Motor)	75 s		
	Running time fail-safe	<20 s		
	Noise level, motor	45 dB(A)		
	Noise level, fail-safe	62 dB(A)		
	Position indication	Mechanical		
Safety data	Degree of protection IEC/EN	IP54		
	Degree of protection NEMA/UL	NEMA 2 UL Enclosure Type 2		
	Agency Listing	cULus acc. to UL60730-1A/-2-14, CAN/CSA E60730-1:02, CE acc. to 2014/30/EU and 2014/35/ EU; Listed to UL 2043 - suitable for use in air plenums per Section 300.22(c) of the NEC and Section 602.2 of the IMC		
	Quality Standard	ISO 9001		
	Ambient temperature	-22122°F [-3050°C]		
	Storage temperature	-40176°F [-4080°C]		
	Ambient humidity	max. 95% r.H., non-condensing		
	Servicing	maintenance-free		
Weight	Weight	4.1 lb [1.9 kg]		

Electrical installation

\swarrow INSTALLATION NOTES

A Actuators with appliance cables are numbered.

UP Universal Power Supply (UP) models can be supplied with 24 VAC up to 240 VAC, or 24 VDC up to 125 VDC.

Provide overload protection and disconnect as required.

45 Actuators may be powered in parallel. Power consumption must be observed.



Technical data sheet

 \underline{A}_{3} Parallel wiring required for piggy-back applications.

Meets cULus requirements without the need of an electrical ground connection.

Warning! Live Electrical Components!

During installation, testing, servicing and troubleshooting of this product, it may be necessary to work with live electrical components. Have a qualified licensed electrician or other individual who has been properly trained in handling live electrical components perform these tasks. Failure to follow all electrical safety precautions when exposed to live electrical components could result in death or serious injury.

24 to 240 VAC			♦(A	AUP/1 45 48		
Line	Wht	N	•'	Wht	(1)	Neutral
Volts	Blk	L		Blk	(2)	Load

On/Off