




2-year warranty



Technical data

Fu	ncti	iona	l dat	а
----	------	------	-------	---

Valve Size	0.5" [15]	
Fluid	chilled or hot water, up to 50% glycol	
Fluid Temp Range (water)	32212°F [0100°C]	
Body Pressure Rating	300 psi	
Close-off pressure Δps	50 psi	
Flow characteristic	on/off	
Flow Pattern	2-way	
Leakage rate	ANSI Class III 0.1%	
Cv	2.5	
Body pressure rating note	300 psi	

Materials

Valve body	forged brass	
Housing seal	EPDM	
Seat	EPDM	
Pipe connection	NPT female ends	
Spring	ing ZONE	

Suitable actuators

Product features

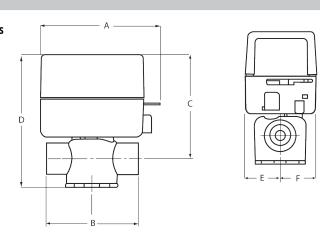
Application

This valve is typically used on fan coil units, baseboards or other hydronic applications where fail safe operation on 2-wire control is required. This valve is suitable for use in a hydronic system with variable or constant flow.

This valve is designed to fit in compact areas where on/off or control is required using 24 VAC or 120 VAC.

Dimensions

Dimensional drawings



4.0" [102] 2.8" [70] 3.5" [89] 4.3" [110] 1.2" [30] 1.2" [31]	A	В	Ĺ	U	t	F
	4.0" [102]	2.8" [70]	3.5" [89]	A 3" [110]	1.2 1301	1.2 3 1







2-year warranty



Technical data		
Electrical data	Nominal voltage	AC 24 V
	Nominal voltage frequency	50/60 Hz
	Power consumption in operation	6.5 W
	Transformer sizing	7 VA (class 2 power source)
	Electrical Connection	18" wire leads
Functional data	Manual override	hand lever
	Angle of rotation	90°
	Angle of rotation note	90°
	Running time fail-safe	<5 s
	Noise level, motor	35 dB(A)
	Noise level, fail-safe	35 dB(A)
	Position indication	Mechanically (integrated)
Safety data	Degree of protection IEC/EN	IP20
	Degree of protection NEMA/UL	NEMA 1 UL Enclosure Type 1
	Agency Listing	CE, cULus
	Quality Standard	ISO 9001
	Ambient temperature	32104°F [040°C]
	Storage temperature	-40176°F [-4080°C]
	Ambient humidity	max. 95% r.H., non-condensing
	Servicing	maintenance-free

Electrical installation



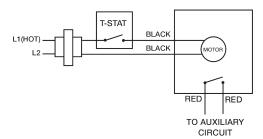
Weight

Weight

Meets cULus requirements without the need of an electrical ground connection.

0.88 lb [0.40 kg]

6 One built-in auxiliary switch, 1x SPST 0.4A @ 24 VAC (resistive and inductive loads).



Built-in Auxiliary Switch (optional) (only on -S models)