






2-year warranty



## **Technical data**

Fu	ncti	ional	l data
----	------	-------	--------

Valve Size	0.5" [15]
Fluid	chilled or hot water, up to 50% glycol
Fluid Temp Range (water)	32212°F [0100°C]
Body Pressure Rating	300 psi
Close-off pressure Δps	30 psi
Flow characteristic	on/off
Flow Pattern	2-way
Leakage rate	ANSI Class III 0.1%
Cv	3.5
Body pressure rating note	300 psi

#### Materials

Valve body	forged brass	
Housing seal	EPDM	
Seat	EPDM	
Pipe connection	sweat	
Spring	ZONE	

# Product features

#### **Application**

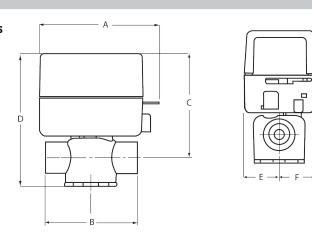
**Suitable actuators** 

This valve is typically used on fan coil units, baseboards or other hydronic applications where fail safe operation on 2-wire control is required. This valve is suitable for use in a hydronic system with variable or constant flow.

This valve is designed to fit in compact areas where on/off or control is required using 24 VAC or 120 VAC.

#### **Dimensions**

#### **Dimensional drawings**



4.0" [102] 2.8" [70] 3.5" [89] 4.3" [110] 1.2" [30] 1.2" [31]	A	В	Ĺ	U	t	F
	4.0" [102]	2.8" [70]	3.5" [89]	A 3" [110]	1.2 1301	1.2   3   1











Technical data		
Electrical data	Nominal voltage	AC 120 V
	Nominal voltage frequency	50/60 Hz
	Power consumption in operation	6.5 W
	Transformer sizing	7 VA (class 2 power source)
	Electrical Connection	6" wire leads
Functional data	Manual override	hand lever
	Angle of rotation	90°
	Angle of rotation note	90°
	Running time fail-safe	<5 s Variable: 2.510 s
	Noise level, motor	35 dB(A)
	Noise level, fail-safe	35 dB(A)
	Position indication	Mechanically (integrated)
Safety data	Degree of protection IEC/EN	IP20
	Degree of protection NEMA/UL	NEMA 1 UL Enclosure Type 1
	Agency Listing	CE, cULus
	Quality Standard	ISO 9001
	Ambient temperature	32104°F [040°C]
	Storage temperature	-40176°F [-4080°C]
	Ambient humidity	max. 95% r.H., non-condensing
	Servicing	maintenance-free

### **Electrical installation**



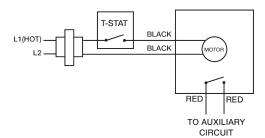
Weight

Weight

Meets cULus requirements without the need of an electrical ground connection.

One built-in auxiliary switch, 1x SPST 0.4A @ 24 VAC (resistive and inductive loads).

0.88 lb [0.40 kg]



Built-in Auxiliary Switch (optional) (only on -S models)