






**ZONE225S-80** 

2-year warranty



# **Technical data**

Fu	ncti	ional	l data
----	------	-------	--------

Valve Size	1" [25]	
Fluid	chilled or hot water, up to 50% glycol	
Fluid Temp Range (water)	32212°F [0100°C]	
Body Pressure Rating	300 psi	
Close-off pressure Δps	20 psi	
Flow characteristic	on/off	
Flow Pattern	2-way	
Leakage rate	ANSI Class III 0.1%	
Cv	8	
Body pressure rating note	300 psi	
Valvo hody	forgod brace	

#### Materials

Valve body	forged brass	
Housing seal	EPDM	
Seat	EPDM	
Pipe connection	sweat	
Spring	ZONE	

## **Product features**

# Application

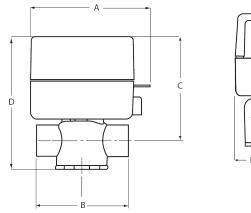
**Suitable actuators** 

This valve is typically used on fan coil units, baseboards or other hydronic applications where fail safe operation on 2-wire control is required. This valve is suitable for use in a hydronic system with variable or constant flow.

This valve is designed to fit in compact areas where on/off or control is required using 24 VAC or 120 VAC.

#### **Dimensions**

#### **Dimensional drawings**





Α	В	С	D	E	F
4.0" [102]	3.4" [86]	3.7" [93]	4.6" [117]	1.2" [30]	1.2" [31]







2-year warranty



Tecl	hni	ical	d	ai	ta

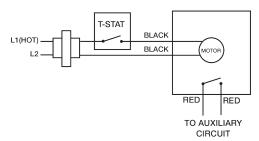
uata		
Electrical data	Nominal voltage	AC 24 V
	Nominal voltage frequency	50/60 Hz
	Power consumption in operation	6.5 W
	Transformer sizing	7 VA (class 2 power source)
	Auxiliary switch	1 x SPST, 0.4 A resistive (0.4 A inductive) @ AC 24 V,
	Switching capacity auxiliary switch	0.4 A resistive (0.4 A inductive) @ AC 24 V
	Electrical Connection	18" wire leads
Functional data	Angle of rotation	90°
	Angle of rotation note	90°
	Running time fail-safe	<5 s Variable: 2.510 s
	Noise level, motor	35 dB(A)
	Noise level, fail-safe	35 dB(A)
Safety data	Degree of protection IEC/EN	IP20
	Degree of protection NEMA/UL	NEMA 1 UL Enclosure Type 1
	Agency Listing	CE, cULus
	Quality Standard	ISO 9001
	Ambient temperature	32104°F [040°C]
	Storage temperature	-40176°F [-4080°C]
	Ambient humidity	max. 95% r.H., non-condensing
	Servicing	maintenance-free
Weight	Weight	0.88 lb [0.40 kg]

## **Electrical installation**



Meets cULus requirements without the need of an electrical ground connection.

6 One built-in auxiliary switch, 1x SPST 0.4A @ 24 VAC (resistive and inductive loads).



Built-in Auxiliary Switch (optional) (only on -S models)