



Product Bulletin V-6135 Issue Date 0316

V-6135 Three-Way Air Switching Valve

The V-6135 Three-Way Air Switching Valve is designed to switch the flow of air from one air line to another. The valve functions as a selector or diverter. This fast acting twoposition switching mechanism is suited to a multitude of switching applications such as day-night, heating-cooling, and enthalapy switchover, among others.

Operation

The point at which switchover from the normally open (lower) port to the normally closed (upper) port occurs depends on the model. Switchover for the V-6135-1 occurs between 2 and 4 PSIG (14 and 28 kPa), for the V-6135-2 it occurs between 11 and 15 PSIG (77 and 105 kPa), and for the V-6135-3 it occurs between 15 and 19 PSIG (105 and 133 kPa). The valve exhibits a narrow deadband between output modes to eliminate the possibility of the N.C. and N.O. ports being open at the same time.

When pilot pressure drops below the switch point, the normally closed port will close and flow will switch back through the normally open port.

Mounting

The V-6135 valve is furnished with an integral mounting bracket for surface mounting in any convenient position. All air connections are made with 5/32 or 1/4 in. O.D. polytubing to barbed fittings provided on the device. Note: Do not attempt to rotate the actuator.

Repair Information

If the V-6135 fails to operate within its specifications, unit replacement is required; field repairs cannot be made.

Note: Clean with mild soap and water only. If other solvents are to be used, consult with the factory for compatibility with polycarbonate.



Fig. 1 -- V-6135 Three-Way Air **Switching Valve**

Specifications

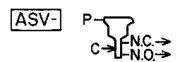
Specifica	1110113				
Product		V-6135 Three-Way Air Switching Valve			
Switchover Pressure	V-6135-1	Between 2 and 4 PSIG (14 and 28 kPa)			
	V-6135-2	Between 11 and 15 PSIG (77 and 105 kPa)			
	V-6135-3	Between 15 and 19 PSIG (105 and 133 kPa)			
Max Control Pressure		25 PSIG (175 kPa)			
Max Input Pressure		75 PSIG (525 kPa)			
Flow Capacities		See Table 1			
Air Connections		Barbed Fittings for 5/32 or 1/4 in. O.D. Polytubing			
Ambient Operating Temperature Limits		40 to 125°F (4 to 52°C)			
Ambient Storage Temperature Limits		-20 to 150°F (-29 to 66°C)			
Normal Positions	Upper Port	Closed – Control Signal Opens			
	Lower Port	Open – Control Signal Closes			
Materials	Body	Machined Brass			
	Actuator	Polycarbonate			
	Actuator Diaphragm	Synthetic Elastomer			
	Valve Stem Seals	Buna N Rubber			
Accessory (Order Separately)		V-6135-100 Barbed Fitting Kit for 1/4 in. O.D. Polytubing			
Shipping Weight		0.8 lb (.36 kg)			

The performance specifications are nominal and conform to acceptable industry standards. For application at conditions beyond these specifications, consult the local Johnson Controls office. Johnson Controls, Inc. shall not be liable for damages resulting from misapplication or misuse of its products.

Table 1: Flow Capacities

Fitting Size	Input Pressure	PSIG kPa	Pressure Drop PSIG kPa			
			.125	.25	0.5	1.0
			.875	1.8	3.5	7.0
5/32 or 1/4 in. Barbed	15		170	285	400	525
	105		46	78	109	143
	20		185	300	440	565
	140		51	82	120	154
	30		215	350	495	625
	210		59	96	135	171
	-15		375	525	725	925
1/4 in. Barbed	105		102	143	198	253
	20		400	575	800	1000
	140		109	157	218	273
	30		450	650	875	1100
	210		123	177	239	300

Application and Drawing Identification



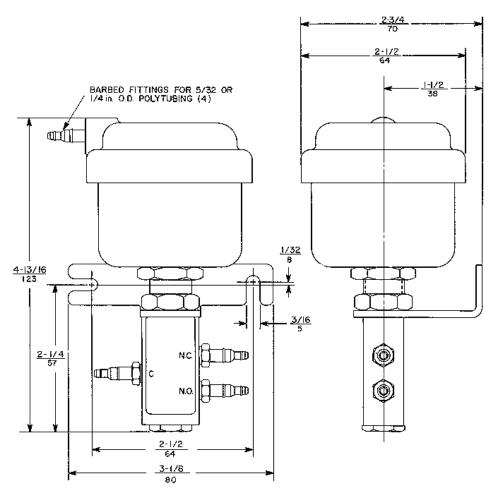


Fig. 2: Dimensions in. mm

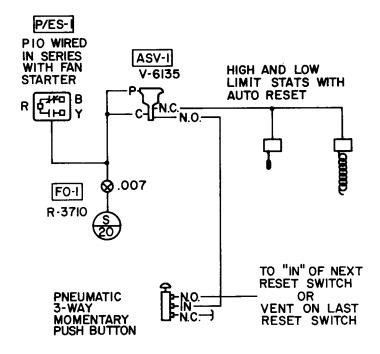


Fig. 3: Remote Manual Reset Application

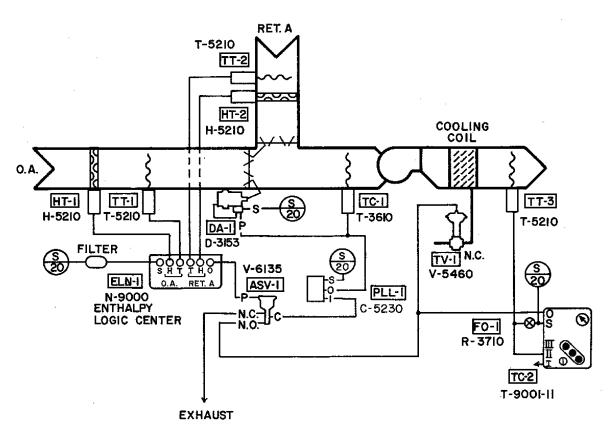


Fig. 4: Enthalpy Switchover Application

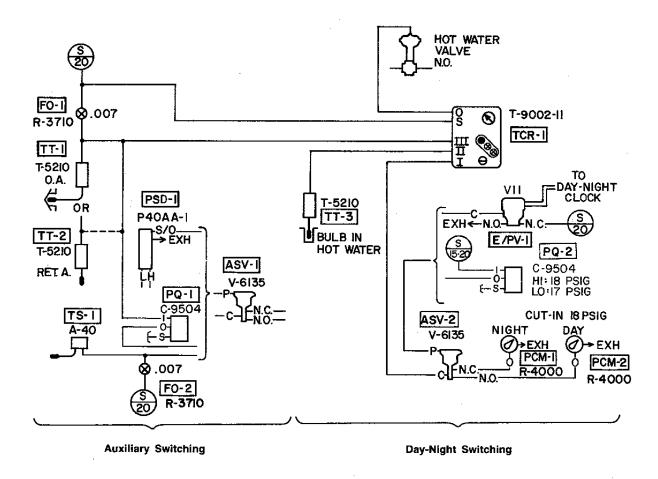


Fig. 5: Hot Water Reset Application

European Single Point of Contact:

JOHNSON CONTROLS WESTENDHOF 3 45143 ESSEN GERMANY

NA/SA Single Point of Contact:

JOHNSON CONTROLS 507 E MICHIGAN ST MILWAUKEE WI 53202 USA

APAC Single Point of Contact:

JOHNSON CONTROLS C/O CONTROLS PRODUCT MANAGEMENT NO. 22 BLOCK D NEW DISTRICT WUXI JIANGSU PROVINCE 214142 CHINA



Controls Group 507 E. Michigan Street P.O. Box 423 Milwaukee, WI 53202