

# Current Transducers: 4-20mA Analog Output, High Current Monitoring

# Hx21 & Hx21SP Series





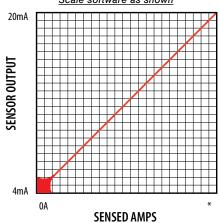
#### **SPECIFICATIONS**



Sensor Power	30mA (max)@12-30VDC				
Insulation Class	600VAC RMS				
Frequency Range	50/60 Hz				
Temperature Range	-15° to 60°C (5° to 140°F)				
Humidity Range	10-90% RH, non-condensing ±2% from 10 to 100% of full scale 2 sec.				
Accuracy					
Response Time					
Zero Adjustment	nominal output@0A: 4mA ± 0.5mA				
Terminal Block Maximum Wire Size	12 AWG (3.3 mm²) 7 to 8 in-lbs (0.8 to 0.9 N-m)				
Terminal Block Torque					
Agency Approvals	UL 508 open device listing, CE: EN61010-1, (H221, H321 Only) CAT III, pollution degree 2, basic insulation				

#### **EXAMPLE LINEAR OUTPUT**

Scale software as shown



\*Adjusted with Span Potentiometer for Hx21 models; Factory-set per customer specification for Hx21SP models

> 100 to 300A (H221/H221SP) 300 to 800A (H321/H321SP) 1000 to 2400A (H421/H421SP)

# Large Load Trending With 4-20mA Output

#### **FEATURES**

- Split-core design for easy installation and fast retrofits
- No need for external CTs on large conductors
- Large openings for heavy conductors
- Loop powered 4-20mA output
- Two-wire design reduces wiring cost
- Hx21 models offer zero and span adjustments for field flexibility
- Hx21SP models are factory-set at a range specified by the customer for easy setup and high confidence
- 100% solid state...no moving parts to fail
- 5-year warranty

#### **DESCRIPTION**

Hawkeye x21/x21SP analog current transducers provide reliable load trending information for large motor loads (up to 2400A), with a proportional 4-20mA signal. Three devices are available, each with a different amperage range. The Hx21 versions include a span potentiometer that allows each sensor to be calibrated for maximum resolution. The Hx21SP versions are factory-calibrated at a range specified by the customer.

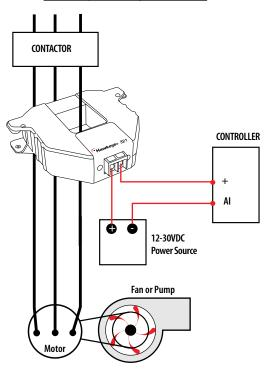
#### **APPLICATIONS**

- Load trending of large motors and other loads up to 2400 Amps
- Monitor critical motors (compressor, fuel, etc.)

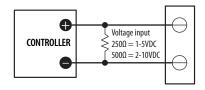


#### **WIRING DIAGRAMS**

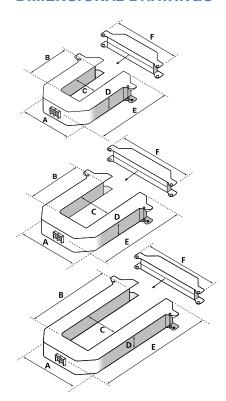
#### Monitoring Fan /Pump Motor Loads



Voltage Output



#### **DIMENSIONAL DRAWINGS**



H221		21	H321			_	H421			
A =	3.7"	(94 mm)	A =	4.9"	(124 mm)	A	=	4.9"	(124 mm)	
B =	1.6"	(40 mm)	B =	2.9"	(75 mm)	В	=	5.5"	(141 mm)	
( =	1.4"	(35 mm)	( =	2.5"	(63 mm)	C	=	2.5"	(65 mm)	
D =	1.1"	(29 mm)	D =	1.2"	(29 mm)	D	=	1.1"	(29 mm)	
E =	4.2"	(106 mm)	E =	5.5"	(140 mm)	E	=	8.1"	(206 mm)	
F =	4.7"	(120 mm)	F =	6.0"	(151 mm)	F	=	6.0"	(151 mm)	

## **ORDERING INFORMATION**







MODEL		SENSOR OUTPUT	HOUSING	UL	CE	RoHS	
	4mA (Lower Limit)	20mA (Upper Limit)					
H221	0A	100 to 300A	4-20mA DC	Split-core	<b>1</b>		
H221SP		100, 150, 200, 250, or 300A²			<b>1</b>		
H321		300 to 800A			<b>1</b>		
H321SP		300, 400, 500, 600, 700, or 800A <sup>2</sup>	4 ZONIA DO		• 1		
H421		1000 to 2400A					
H421SP		1000, 1200, 1400, 1600, 1800, 2000, 2200, or 2400A <sup>2</sup>					

### **ACCESSORIES**

Universal Power Supply (PS Series) Universal Mounting Bracket Kit (AH06)



PS



1 Listed for use on 75°C insulated conductors.

2 Factory calibrated - no longer field adjustable

www.veris.com

Note: When ordering HxxxSP versions, specify upper current limit for factory calibration (device is not field adjustable).

800.354.8556 +1 503.598.4564